CATALOG



Benders, Cutters, Combined, Stirrup and Spiral Machines for Rebar Industry





2 0 2 3

MADE IN ITALY









TECMOR was founded in 1960 by the three Mora brothers in Gavardo, a town in North-East Italy. At first the company was operating in a small shed of 100 sqm., with the aim of doing precision engineering work for the companies of the area. After developing projects for third-parties, Tecmor designed and manufactured the first prototype of bending machine, it was 1968. In 1970, the evolution of that first prototype was officially unveiled at SAIE fair in Bologna: the PFT 35/28.

The interest was immediate both in Italy and abroad: the first order was form Belgium and began the expansion on international markets. The production rate increased and Tecmor needed more space: next to the initial factory a second 1,500 sqm. production plant was built.

In 1985 Tecmor started to make machines from singleblock cast, an innovation that made its machines stronger than the competitors'. Also the gear boxes were redesigned in order to equip the machines with less powerful engine, to cut consumption on energy while maintaining the same performances.

In the 80's Tecmor was already present in South America, North Africa, Middle East and clearly all over Europe. The brand had already established itself as a synonym of quality, while maintaining reasonable prices compared to other European manufacturers.

In 1982 another 3000 sqm. of factory space were added, raising the production capacity to more than 2000 pieces a year.

In 1987 the SEIM brand was introduced, a line of lighter machines to serve the customers that operate on job sites, combining practicality and convenience: the machines were immediately, appreciated and became part of the company's product range.



In 1989, the first spiral machine was manufactured, still one of the most versatile machines in its field. The same year Tecmor also redesigned the worktop of its machines, and introduced the steel saddles, that are now a trade mark of the S and 4S Series. In 2001 Tecmor entered in the new millennium with the introduction of the single phase motor with inverter to allow the machines to be used with domestic voltage.

Tecmor's search for innovation never stopped and few years after the 9x9 and 10/50 panels were introduced, allowing the customer to electronically set the bending angles.

Nowadays Tecmor continues its international expansion through partnerships with distributors all over the world, which allow the company to be present in 5 continents, as a recognized leader in the field of electric bending machines and shears for steel rebar.



INDEX

PROFESSIONAL FACTORY LINE

BENDER S TYPE PAGE 4
BENDER 4S TYPE PAGE 5

CUTTERS C TYPE PAGE 6

STIRRUP - SPIRAL PAGE 7

JOB SITE LINE - HIGH CAPACITY

BENDERS N TYPE PAGE 8

CUTTERS C TYPE PAGE 9

COMBINED N TYPE PAGE 10

FITTINGS - ACCESSORIES

FITTINGS UPON REQUEST PAGE 11

HYDRAULIC SHEAR - REBAR LINE

D 300-HC PAGE 15



S TYPE BENDERS

Tecmor S Type Bending Machines have been built to meet the needs of the bending professional who must produce important quantities of finished product and then transport it to the construction site. The work table is designed to be used on both sides, supplied with 2 saddles along the entire length of the worktop to allow bending from 4 different positions.

For the bending machines of the S series is available the bending arm for large diameters that allows to perform wide bending, with mandrels up to 12 times the diameter of the rebar.

All the Bending machines type S have the speed variator as standard equipment.

Recommended accessories

- Electronic panel
- · Stirrup equipment
- Double foot pedal
- Spiral equipment S18
- Bending arm



TECMOR TYPE	Ø Max.	rpm	N° bars	Ø max. 650 N/mm²	Mot. Kw	Size cm.	Weight Kg	
			1	36/26				
PF 44-S	36	7/14	2	28/20	3	110 x 76 x 86h	388	
			3	24/14				
			1	40/32		114 x 90 x 88 h	694	
PF 48-S	40	7/14	2	30/24	4			
			3	26/20				
			1	46/38				
PF 55-S	46	5/12	2	36/26	5,5	114 x 90 x 88 h	765	
	. •		3	30/22				
PF 62-S	52	5/10	1	52/46		125 x 92 x 88 h	850	
			2	40/34	7,5			
			3	34/26				

STANDARD EQUIPMENT



PF 44 = \emptyset 56x1 - \emptyset 68x2 - \emptyset 90x1 - \emptyset 126x1 - \emptyset 143x1

PF 48 = Ø 62x4 - Ø 90x2 - Ø 143x1 - Ø 182x1

PF 55 = Ø 62x4 - Ø 90x2 - Ø 126x1 - Ø 167x1 - Ø 210x1

PF 62 = \emptyset 69x4 - \emptyset 95x2 - \emptyset 130x1 - \emptyset 192x1 - \emptyset 240x1

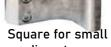
MANDRELS



PF 44 = Ø 24x1 - Ø 38x1 - Ø 48x3

PF 48= Ø 35x1 - Ø 42x4

PF 55= Ø 35x1 - Ø 42x4 PF 62= Ø 35x1 - Ø 50x4



PIN

diametres

4S TYPE BENDERS

The Tecmor 4S Type Bending Machines are differentiated by the presence of 4 saddles on the work surface and by the bigger size. These machines are tested to work for days in any weather condition, without ever interrupting production. As for the S series, the work table has been designed to be used on both sides. The saddles that run on the entire length of the bending machine allow you to bend from four different positions

For the bending machines of the 4S series is available the bending arm for large diameters that allows to perform wide bending, with mandrels up to 12 times the diameter of the rebar. All the Bending machines type 4S have the speed

Recommended accessories

variator as standard equipment.

- Electronic panel
- · Stirrup equipment
- Double foot pedal
- Spiral equipment S18
- Bending arm



TECMOR TYPE	Ø Max.	rpm	N° bars	Ø max. 650 N/mm²	Mot. Kw	Size cm.	Weight Kg	
			1	36/26				
PF 44-4S	36	7/14	2	28/20	3	120 x 76 x 86h	479	
			3	24/14				
			1	40/32				
PF 48-4S	40	7/14	2	30/24	4	144 x 85 x 88 h	802	
			3	26/20				
			1	46/38				
PF 55-4S	46	5/12	2	36/26	5,5	154 x 86 x 88 h	859	
			3	30/22				
PF 62-4S		5/10	1	52/46				
	52		2	40/34	7,5	165 x 92 x 88 h	996	
			3	34/26				

STANDARD EQUIPMENT



PF 44 = Ø 56x1 - Ø 68x2 - Ø 90x1 - Ø 126x1 - Ø 143x1

PF 48 = Ø 62x4 - Ø 90x2 - Ø 143x1 - Ø 182x1

PF 55 = Ø 62x4 - Ø 90x2 - Ø 126x1 - Ø 167x1 - Ø 210x1

PF 62 = Ø 69x4 - Ø 95x2 - Ø 130x1 - Ø 192x1 - Ø 240x1

MANDRELS



PF 44 = Ø 24x1 - Ø 38x1 - Ø 48x3

PF 48= Ø 35x1 - Ø 42x4

PF 55= Ø 35x1 - Ø 42x4

PF 62= Ø 35x1 - Ø 50x4



Square for sm diametres

C TYPE CUTTERS

Famous all over the world for their unique solidity, Tecmor C Type Shears are a guarantee for the professional who has to cut large quantities of iron on a daily basis. The gears are in tempered and wear-resistant steel with automatic lubrication. All the moving parts are in tempered steel. In addition, the blades are made of special tempered steel and allow precise cutting of rebars of any size. These shears can work for whole days without problems. All Tecmor C Type Shears have a three-year warranty.



Recommended accessories

· Remote electrical foot pedal.

TECMOR TYPE	Ø Max.	bpm	N° bars	Ø max. 650 N/mm²	Mot. Kw	Size cm.	Weight Kg
			1	34			
C 40	34	60	2	24	3	100 x 60 x 85 h	510
			3	18			
			1	38			
C 45	38	50	2	28	3	110 x 65 x 100 h	647
			3	22			
			1	46			
C 55	46	50	2	32	4	130 x 69 x 110 h	913
			3	26			
C 62			1	52			
	52	50	2	36	5,5	130 x 69 x 110 h	950
			3	30			

PROFESSIONAL FACTORY LINE







MADE IN ITALY

SPIRAL



ST 24

Born from the Tecmor experience, the ST24 stirrup machine was designed to quickly create large quantities of stirrups with extreme precision.

Equipped with a speed variator and an adjustable tool to produce any type of stirrups, this machine makes production very fast. This machine can be equipped to perform precision bends with smooth or corrugated small diameter steel bars (from 5 to 10 mm.)

Designed to perform circles and spirals, Tecmor's Spiral Machines have immediately imposed themselves one of the most appreciated models of our product line. Tecmor's Spiral Machines have the speed variator as standard equipment and are an essential ally for those who want to reinforce columns and arches with an unlimited maximum diameter.

TECMOR TYPE	Ø Max.	rpm	N° bars	Ø max. 650 N/mm²	Mot. Kw	Size cm.	Weight Kg
			1	20			
		9	2	14			
ST 24	20		3	12	1,5	76 x 81 86 h	223
31 24	20		1	16	1,0		
		18	2	14			
			3	12			
SP 22	22	20/30	1	22	0,75	77 x 62 x 94 h	220
SP 30	36	20/30	1	36	1,8	90 x 70 x 94 h	350

STANDARD EQUIPMENT



ST 24 1x Ø 48 1x Ø 56



ST 24 Pin

N TYPE BENDERS

The N Type Bending Machines are built for prolonged and intensive use on the building site, where they can stay for months, working all day, exposed to any type of climate. Tecmor wanted to create a construction machine that would guarantee resistance to stress and climatic conditions, which could work for years on various construction sites without diminishing performance over time. The N Type Bending Machines are inspired by the S for strength, but have a larger bending disk, rotating in both directions, clockwise and counter clockwise, to meet every bending need. The worktop also includes 2 semi-saddles to facilitate precision processing if necessary. The worktop is hinged and can be opened easily in order to make the cleaning and the inspection of the bender easier.

The Tecmor type N high capacity bending machines are built according to the European Standard, which provides a specific ratio between the diameter of the bars and that of the mandrels.

Recommended accessories

- Equipment stirrup Memory panel 9x9
- Speed variator Spiral equipment S18
- Double foot pedal

According to the European regulation





TECMOR TYPE	Ø Max.	rpm	N° bars	Ø max. 650 N/mm²	Mot. Kw	Size cm.	Weight Kg
			1	28			
PF 32-N	28	7	2	22	1,5	76 x 81 x 86h	270
			3	18			
			1	32/24			
PF 36-N	32	7/14	2	24/18	1,8	76 x 81 x 86 h	291
			3	22/16			
			1	36/26			
PF 44-N	36	7/14	2	28/20	3	80 x 89 x 86 h	405
		3	24/14				
PF 48-N			1	40/32			
	40	6/12	2	30/24	4	102 x 85 x 86 h	590
			3	26/20			

STANDARD EQUIPMENT



PF 32-N = Ø 48x1 - Ø 56x1 - Ø 64x1 - Ø 90x1 - Ø 126x1

PF 36-N = Ø 48x1 - Ø 56x1 - Ø 64x1 - Ø 90x1 - Ø 126x1 - Ø 143x1

PF 44-N = \emptyset 56x2 - \emptyset 64x1 - \emptyset 68x1 - \emptyset 90x1 - \emptyset 126x1 - \emptyset 143x1

PF 48-N = Ø 62x2 - Ø 90x1 - Ø 143x1 - Ø 182



PF 32-N = Ø 24x1 - Ø 36x4

PF 36-N = Ø 24x1 - Ø 36x3

PF 44-N = Ø 24x1 - Ø 38x2- Ø 48x2

PF 48-N = Ø 35x1 - Ø 42x3

MANDRELS PINS Complete Square

C TYPE CUTTERS

These cutters have been designed with the same characteristics of the professional C Series, but have been adapted to cut smaller diameters of rebar. They are made with a single block cast, with hardened steel in every part. The smaller size make them easier to move around the construction site.



Recommended accessories

- · Remote electrical foot pedal.
- Adjustable bars support (C 30 C 36)

According to the European regulations



TECMOR TYPE	Ø Max.	bpm	N° bars	Ø max. 650 N/mm²	Mot. Kw	Size cm.	Weight Kg
			1	20			
C 24	20	110	2	14	0,75	65 x 40 x 61 h	112
			3	10			
			1	26		45 x 85 x 70 h	236
C 30	26	110	2	18	2,2		
			3	14			
			1	32			340
C 36	32	100	2	22	2,2	2,2 53 x 92 x 72 h	
			3	18			

N TYPE COMBINED

The Combined machines N Type for job site are ideal for those who want a multi-purpose solution, to optimize their investment.

On these machines, with athe quality to the benders N type, is applied a cutter enabled to cut bars of a diameters up to 28 mm.

With this machine, you can apply both stirrup and spiral accessories, so you could benefit from 4 applications with one machine.

These benders also meet the EU standards which require a specific ratio between bar diameter and mandrels size.



- Equipment Stirrup
- Speed variator
- Double foot pedal
- Electronic panel
- Spiral equipment S18

According to the European regulations





TECMOR TYPE	Ø Max.	rpm	N° bars	Ø max. 650 N/mm²	Mot. Kw	Size cm.	Weight Kg
			1	28/20			
	28	8/16	2	22/16			
DET 22/2/ N	bending		3	18/14	1 5	80 x 88 x 86h	330
PFT 32/26-N			1	22/18	1,5		
	22	8/16	2	16/14			
	cutting		3	14/12			
			1	32/24			/51
	32	8/14	2	24/18			
DET 20/20 N	bending		3	22/14	1 02	90 x 98 x 87 h	
PFT 38/30-N			1	26/20	1,83	70 % 76 % 67 11	451
	28	8/14	2	20/16			
	cutting		3	16/12			

STANDARD EQUIPMENT



32/26-N = Ø 48x1 - Ø 56x1 - Ø 64x1 - Ø 90X1 - Ø 126x1 38/30-N = Ø 56x2 - Ø 64x1 Ø 68x1 - Ø 90X1 - Ø 126x1 - Ø 143x1

PFT 32/26-N = Ø 24x1 - Ø 36x4 38/30-N = Ø 24x1 - Ø 38x2 - Ø 48x2 PFT 32/26-N



Square with Pin

MANDRELS

PINS



9x9 ANGLE CONTROL PANEL

The panel 9x9 angle control, with its user-friendly and intuitive programming, allows the operator to make up t 9 bends without moving the pegs inserted in the disc.

Its utilisation lowers production times, especially when the operator needs to make multiple bends repeatedly.

This equipment must be ordered together with the machine it cannot be installed afterwards.



10/50 ANGLE CONTROL PANEL

This panel has a user friendly and intuitive programming, and allows the operators to set the bending angles, in both direction of rotation, without having to insert the pegs in the disc.

In can memorize up to 50 bending programs, that can each memorize 10 bending angles.

Its utilisation allows not only to lower production times but also to have an archive of bending programs already set and ready to be used.

This equipment must be ordered together with the machine it cannot be installed afterwards.



SPEED VARIATOR

The speed variator it's an accessory that allows to increase the speed of rotation in order to lower production times.


This equipment must be ordered together the machine it cannot be installed afterwards.



DOUBLE PEDAL

The double pedal allows to control the disc rotation, in both directions: clockwise and counter-clockwise, so that the operator doesn't have to stop and switch the disc's rotation direction, lowering production times.

This equipment must be ordered together with the machine it cannot be installed afterwards.



STIRRUP EQUIPMENT

The stirrup equipment allows to make stirrups with a standard bending machine. It is enough to install it to the work plate of the bending machine to turn it into a stirrup machine.

It is suggested to combine the stirrup equipment with the rod and the standstills which are indispensable to establish the desired bending lengths and to replicate them in order to have stirrups that are always the same, quick and easy.

This equipment can be purchased after the machine, and can be installed or removed at any time.



SPIRAL EQUIPMENT

The spiral equipment allows to make spirals with a standard bending machine. It's enough to install it on the work plate of the bending machine to turn it into a spiral machine.

This equipment can be purchased after the machine, and can be installed or removed at any time.




BENDING ARM

The bending arm allows to position the contrast pin at a greater distance from the central mandrel, in comparison to the normal distance allowed by the standard bending disc. This allows to use mandrels much bigger form the ones that are included in the standard equipment. This makes it possible to make bends up to 12 times the diameter of the rebar.

The bending arm is available only for the S and 4S bending machines.

The bending arm can be purchased after the machine, and can be installed or removed at any time.



ROLLERS

The rolls, who are included in the standard equipment for the S and 4S bending machines, can be installed upon request, also on the N model bending machines. The rollers make it easier for the operator to handle the rebar.

This equipment can be purchased after the machine, and can be installed or removed at any time.



ROLLERS BENCH

The rolling bench allows to position the rebars close to the work plate of the machine lowering the time spent handling the rebar and therefore increasing the productivity. Every bench is 1,5 mt. long and has 2 legs so the customer needs to purchase at least 2 in order in order to assemble the unit. Every bench is equipped with 2 rows of rolls available with or without bearings.

This equipment can be purchased after the machine, and can be installed or removed at any time.

EQUIPMENT AVAILABLE UPON REQUEST FOR BENDING MACHINES





TOUCHSCREEN PANEL

Tecmor takes a step into the future with its new touch-screen programming panel. The panel allows you to work in 3 modes: Manual, Pin Memorization, Digital.

Available in various languages, the new Tecmor touch screen panel is equipped with a self-learning system, a diagnostic system, a piece counter and an interface for controlling the speed of the disk. Bending programs can be set on the panel or on a PC and conveniently inserted into the panel via the USB input.

This equipment must be ordered together with the machine it cannot be installed afterwards.



BAR STOCK

Composed of modular structures of 2 meters each, the bar storage system allows the operator quick access to the bars to be worked that can be quickly moved on the central rollers thanks to the special slides that allow a practical and safe handling of the rod up to the worktop.

This equipment can be purchased after the machine, and can be installed or removed at any time.



SHEARS STAND

The stand makes it possible to raise the shears to the rolling bench level, in order to create a work line with maximum efficiency.

An ideal line is composed of bar stock, shear stands, shear, rolling benches and bending machine.

This equipment can be purchased after the machine, and can be installed or removed at any time.



PRECISION BENDING EQUIPMENT FOR SMALL DIAMETERS

Available only for TECMOR Model ST 24 stirrup benders, the Precision Bending Equipment is composed of:

- -Adjustable tool
- -Rod with latches
- -Electronic panel 10/50

The combination of 10/50 panel and adjustable tool allows to make precision bendings on smooth and corrugated iron with diameters between 5 and 10 mm.

This equipment must be ordered together with the machine it cannot be installed afterwards.

EQUIPMENT AVAILABLE UPON REQUEST FOR BENDING MACHINES





The safety kit consists of:

- 1. Magnetic limit switches can be installed in the desired position on the work surface of each Tecmor and Seim bending machine and if touched they cause the machine to stop immediately.
- 2. Safety caps to cover unused holes on the bending disk and slides.

 This equipment can be purchased after the machine, and can be installed or removed at any time.



3D BENDING TOOL

To meet the needs of precasters, Tecmor has developed this special 3D bending tool, which allows you to quickly and easily make bends for bars to be used in continuity boxes.

This equipment can be purchased after the machine, and can be installed or removed at any time.



FLAT STEEL CIRCLE EQUIPMENT

Thanks to the set of special rollers, interchangeable with the standard one. Your SP 30 can also perform circles with flat iron.

This equipment is available only for Spiral machine SP 30, can be purchased after the machine, and can be installed or removed at any time.




- Blade length 300 mm reversible on 4 sides
- Adjustable jaw opening
- Hydraulic hold down device to keep the bars in place
- Total system power: 7,5 kW / 9 HP three-phase
- 135 ton shear cutting force
- Shear dimensions 1470x760xh1500 mm Weight 1100 Kg
- ISO 32 VG oil 32 150 liters

MAXIMUM NUMBER OF BARS PER CUT

(Pressure 200 bar)

Rebars	Ø 10	Ø 12	Ø 16	Ø 20	Ø 26	Ø 32	Ø 36	Ø 40
R = 650 H/mm ²	mm							
D 300-HC	18	16	12	9	6	4	3	1







The Rebar Line 300-HC is the ideal cutting solution for users looking for a simple but highly productive cutting system. A D300-HC hydraulic shear is placed between two roller benches for loading and unloading the rebars. The infeed roller bench is composed of a 12-meter modular structure, with motorized rollers that allow the automatic advancement of the bars to be cut up to the shear. On the side of the infeed roller bench there is a rack to store the bundle of rebars to be cut.

The cutting movement of the shear and the rotation of the motorized rollers are directly controlled by a single electronic panel, to ensure maximum operator safety.

The outfeed roller bench is composed of a 6 meters modular structure with non-motorized rollers. The outfeed roller bench is equipped with a mechanical latch to determine the cutting length. On the side of the outfeed roller bench there is a rack to store the cut rebars.

The standard version of the Rebar Line 300-HC consists of 12 meters of infeed roller benches and 6 meters of outfeed roller bench, however the modularity of the entire structure allows the customer to choose the layout and length of the benches desired.

In the middle of the Rebar Line there is a hydraulic alligator shear model D300-HC.

Equipped with an automatic hydraulic hold down device, which holds the bars in position, the D300-HC allows a precise and safe cut of a large quantity of rebars in one stroke, thanks to the special 300mm blades usable on all four sides.

MOTORIZED INFEED ROLLER BENCHES + HYDRAULIC SHEAR D 300-HC

+

MANUAL OUTFEED ROLLER BENCHES with LATCH

- Blade length 300 mm reversible on 4 sides
- Adjustable jaw opening
- Hydraulic hold down device to keep the bars in place
- Total system power: 9 kW / 12 HP three-phase
- 135 ton shear cutting force
- Shear dimensions 1470x760xh1500 mm Weight 1100 Kg
- ISO 32 VG oil 32 150 liters
- Mobile control panel
- Roller feed speed = 0.5 m / s
- Rollers width 220 mm
- Infeed side rack capacity = 250 Kg / m
- Output side rack capacity = 500 Kg / each

MAXIMUM NUMBER OF BARS PER CUT

(Pressure 200 bar)

Rebars	Ø 10	Ø 12	Ø 16	Ø 20	Ø 26	Ø 32	Ø 36	Ø 40
R = 650 H/mm²	mm							
D 300-HC	18	16	12	9	6	4	3	1

NOTE

NOTE



Benders, Cutters, Combined, Stirrup and Spiral Machines for Rebar Industry



The machines are built in compliance with the provisions of the Community Machinery Directive 2006/42/CE - 2014/30/UE - 2014/35/UE Regulations UNI EN ISO 12100 - EN 60204-1:2018

All the machines are equipped with the protection shown in the picture 1 at page 10.

Each image and information contained in this document is purely descriptive.

It is the user's responsibility to ensure that the product is used in accordance with the provisions in force, in order to prevent damage to property or persons.

General information and technical data are not binding and we reserve the right to change them without any previous notice.

They are also our property and may only be used with our written permission.



AUTHORISED DEALER

